

Installation manual

Log cabin UTAH 3

Width 445 x Depth 295 cm

Log thickness 28 mm



The producer shall have the right to make technical changes to the product • Technische Änderungen vorbehalten • Le producteur réserve le droit d'effectuer des modifications techniques au produit • Il produttore mantiene il diritto di apportare modifiche tecniche al prodotto • Reservado el derecho a modificaciones técnicas • Produsent forbeholder seg retten til å endre tekniske egenskaper ved produktet • Alle rechten en technische wijzigingen voorbehouden

1 General information



We are glad that you have decided in favour of our garden house!

Please read the assembly manual carefully before proceeding with the house installation! You will thus avoid problems and will not waste time.

Recommendations:

- Keep the house package until its complete assembly in a dry place, but not in direct contact with the ground, protected from weather conditions (moisture, the sun, etc.). Do not keep the house package in a heated room!
- When selecting the garden house location, make sure that the house will not be subjected to extreme weather conditions (areas of strong snowfall or winds); otherwise you should attach the house (for instance, with anchors) to the subsoil.



Your house is made from high quality fir and delivered in the natural (unprocessed) form. If, despite our thorough inspection, you should have complaints, please submit the filled out control sheet and purchase invoice to the product seller.

ATTENTION: Please be sure to keep the documentation accompanying the house package! The control sheet includes the control number of the house. We can only review complaints if you submit the control number of the house to the seller!

The warranty does not cover:

- Peculiarities of wood as a natural material
- > Wooden details already painted (processed with a wood preservative)
- > Wooden details containing whole branches that do not endanger the stability of the house
- > Colour tone variations caused by wood structure differences that do not influence wood lifetime
- Wooden details containing (caused by drying) small cracks/gaps that do not pass through and do not influence the structure of the house
- > Twisted wooden details if they can nevertheless be installed
- Roof and floor boards that may have on their concealed surfaces some non-planed areas, colour differences and waning
- Complaints resulting from an incompetent manner of the installation of the house or the house subsiding due to an incompetently made foundation
- Complaints caused by introducing self-initiative changes to the house, such as the deformation of wooden details and doors/windows due to an incompetent manner of wood processing; the attachment of storm braces too rigidly, doorframes being screwed onto wall logs, etc.

The complaints covered by the warranty are satisfied to the extent of replacing the deficient/faulty material. All other demands will be excluded!



Garden house painting and maintenance

Wood is a natural material, growing and adapting depending on weather conditions. Large and small cracks, colour tone differences and changes, as well as a changing structure of wood are not errors, but a result of wood growing and a peculiarity of wood as a natural material.

Unprocessed wood (except for foundation joists) becomes greyish after having been left untouched for a while, and can be turn blue and become mouldy. To protect the wooden details of your garden house, you must immediately process them with a wood preservative.

We recommend that you cover the floor boards in advance with a colourless wood impregnation agent, especially the bottom sides of the boards, to which you will no longer have access when the house is assembled. Only this will prevent moisture penetration.

We definitely recommend that you also process the doors and windows with a wood impregnation agent, and do that namely both inside and outside! Otherwise the doors and windows can become twisted.

After the house assembly is completed, we recommend for the conclusive finishing a weather protection paint that will protect wood from moisture and UV radiation.

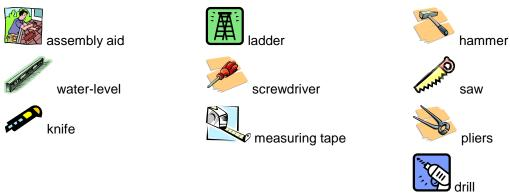
When painting, use high quality tools and paints, follow the paint application manual and manufacturer's safety and usage instructions. Never paint a surface in strong sunlight or rainy weather. Consult a specialist regarding paints suitable for unprocessed softwood and follow the paint manufacturer's instructions.

Having been properly painted, your garden house's lifetime will increase substantially. We recommend that you inspect the house thoroughly once every six months.

2 Preparation for assembly

Tools and preparation of components

To assemble the garden house, you will need the following tools:



ADVICE: To avoid splinters, we recommend that you wear the corresponding protective gloves during the assembly process.

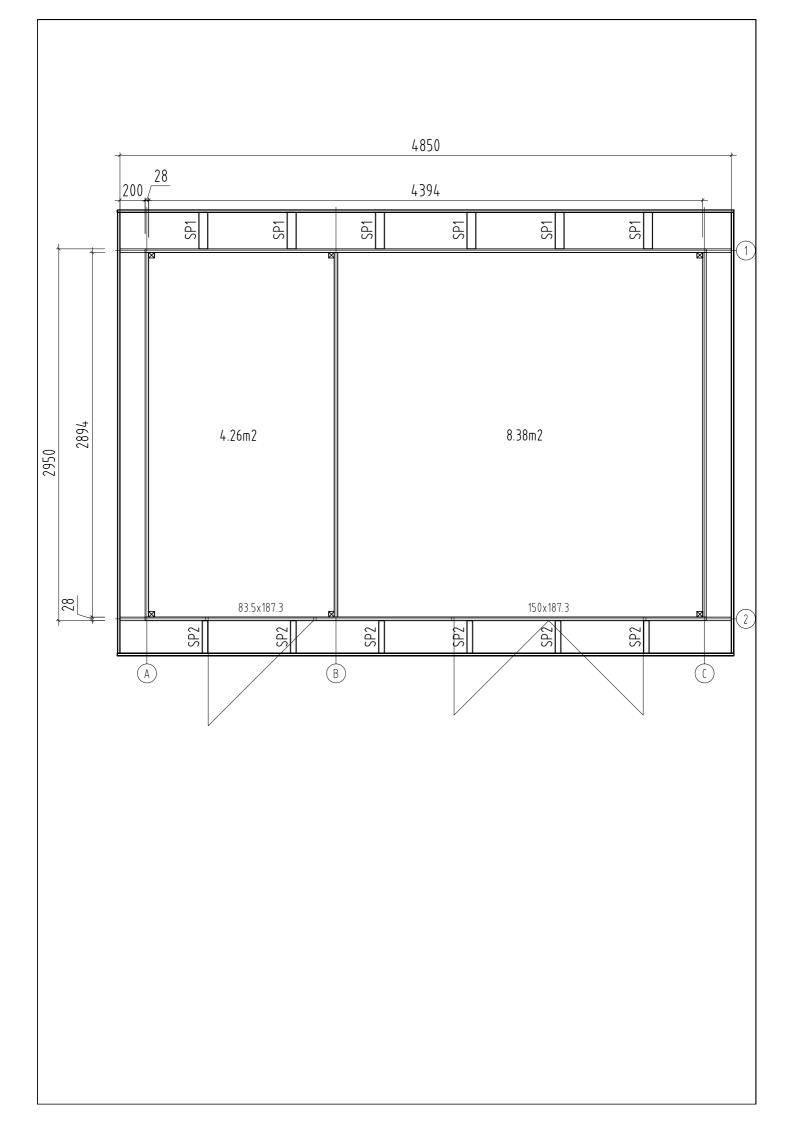


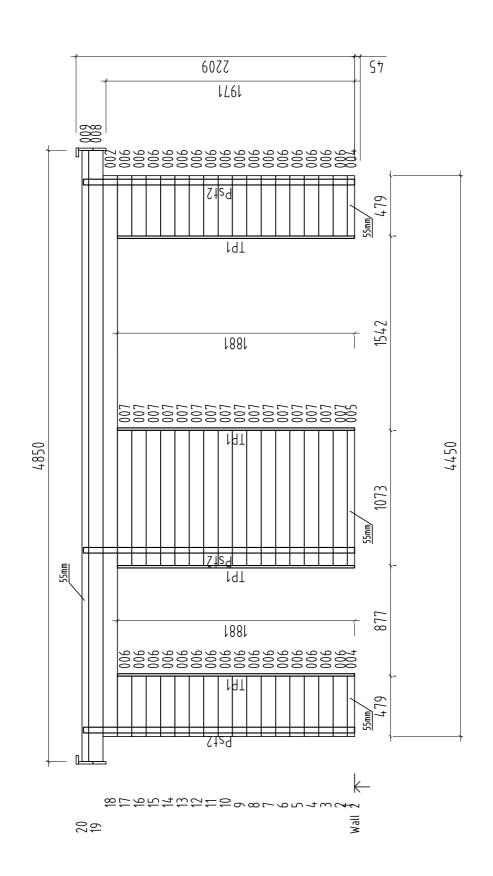
We wish you total success with the garden house installation and much joy with this house for many years to come!

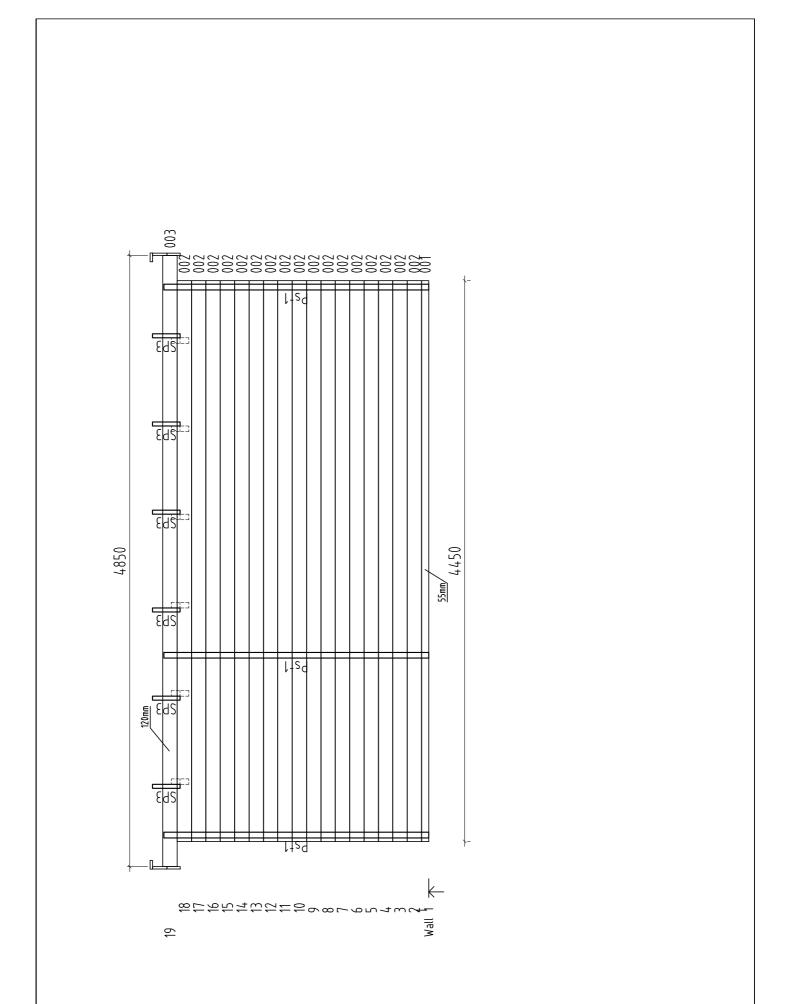
Pos	SPECIFICATION-STÜCKLISTE-NOMENCLATURE-ELEMENTI-ESPECIFICATIÓN "FRAB28-4529"	Pcs	Profile (mm)	Length (mm)
001		1	28x57	4450
002		18	28x114	4450
003		1	28x120	4850
004		2	28x55	479
005		1	28x55	1073
006		32	28x114	479
007		16	28x114	1073
008		1	28x114	4850
009	0	1	28x53	4850
010		51	28x114	2894
WA-1	≋ 011 2894	1		
WB-1	≋ 011 2894	1		
WC-1	≋ 011 2894	1		
AR2	Foundation- Fundament- Fondation- Fondazione- Vigas de cimentación	2	45x45	4440
AR1	Foundation- Fundament- Fondation- Fondazione- Vigas de cimentación	З	45x45	2850
CoB6	Covering board- Deckbrett- Madrier de couverture- Tavola di copertura- Listón de cubierta	2	95x16	2160
CoB3	Covering board- Deckbrett- Madrier de couverture- Tavola di copertura- Listón de cubierta	2	95x16	2110
CoB2	Covering board- Deckbrett- Madrier de couverture- Tavola di copertura- Listón de cubierta	4	95x16	1995
CoB7	Covering board- Deckbrett- Madrier de couverture- Tavola di copertura- Listón de cubierta	2	70x19	4890
CoB1	Covering board- Deckbrett- Madrier de couverture- Tavola di copertura- Listón de cubierta	2	70x19	3400
CoB5	Covering board- Deckbrett- Madrier de couverture- Tavola di copertura- Listón de cubierta	2	45x16	2160
CoB4	Covering board- Deckbrett- Madrier de couverture- Tavola di copertura- Listón de cubierta	2	45x16	2110
Pst2	Post- Pfosten- Poteau- Montante- Poste	3	45x45	2150
Pst1	Post- Pfosten- Poteau- Montante- Poste	3	45x45	2100
	Dbject name "FRAB28-4529"		Page 1	/3


Pos	SPECIFICATION-STÜCKLISTE-NOMENCLATURE-ELEMENTI-ESPECIFICATIÓN "FRAB28-4529"	Pcs	Profile (mm)	Length (mm)			
Rai4	Railing board- Geländer- Barre de rambarde- Tavola di ringhiera- Tabla de barandilla	2	19x114	4890			
Rai2	Railing board- Geländer- Barre de rambarde- Tavola di ringhiera- Tabla de barandilla	2	19x114	3500			
Rai3	Railing board- Geländer- Barre de rambarde- Tavola di ringhiera- Tabla de barandilla	2	19x105	4890			
Rai1	Railing board- Geländer- Barre de rambarde- Tavola di ringhiera- Tabla de barandilla	2	19x105	3500			
SP2	Support brace- Stützleiste- Baguette de support- Listello di supporto- Listón de soporte	6	44x195	260			
SP1	Support brace- Stützleiste- Baguette de support- Listello di supporto- Listón de soporte	6	45x70	290			
SP3	Support brace- Sturzteiste- baguerre de support- Listeito di supporto- Liston de supporte	6	32x40	218			
TP1	Purlin- Dachpfette- Arbalétrier- Arcareccio- Correa	4	19x28	1880			
PR1	200 1472 2894 200	3	44x120	4850			
RB1-1	Roof board- Dachbrett- Madrier du toit- Tavola tetto- Tabla de tejado	55	89x16	3290			
RE1-1	Roof edge reinforcement- Dachrandleiste- Baguette en bordure du toit- Rinforzo bordo tetto- Refuerzo borde tejado	2	16x45	2425			
SiS5-1	Side slat - Randleiste - Baguette en bordure - Listello bordo 5	2	28x45	911			
SiS5-2	Side slat - Randleiste - Baguette en bordure -	2	28x45	1576			
Fim	-Fixing kit- Befestigungsset- Moyens de fixation- Materiale di fissaggio- Kit de fijación	1	USE				
QULSy damik 30/35	Cylinder- Zylinderschloss- Serrure a mortaiser- Serratura a cilindro- Bombin- 30.35	2	TU28-13R;	U28-24L			
QULKat eHOBEk	Door fittings- Türbeschlag- Ferrure- Ferramenta porta- Manilla puerta- QULKateHOBEk	2	TU28-13R;	U28-24L			
QULli nkHOBE	Door fittings- Türbeschlag- Ferrure- Ferramenta porta- Manilla puerta- QULlinkHOBE	2	TU28-13R;	U28-24L			
QServa riiviv astus120	Keeper- Schliessblech- Tole- Lamiera- Aldaba de 📧	1	TU28-13R				
QNU2 02040	L-iron- Winkel- Angle - Angolo- Angulo 20x20x40	21	ARx+Wall				
QNU4 04040	L-iron- Winkel- Angle - Angolo- Angulo 40x40x40	6	AR2+AR1				
QNA22x50Zn	Nail- Nagel- Clou- Chiodo- Clavo- 2.5x50mm	300	RB1-1				
QKR2_5 x16kZN	Screw- Schraube- Vis- Vite- Tornillo- 2.5x16mm 🛌	2	@				
QKR3 5x25ZN	Screw- Schraube- Vis- Vite- Tornillo- 3.5x25mm Zn 🛛 🕨	140					
QKR3 5x40ZN	Screw- Schraube- Vis- Vite- Tornillo- 3.5x40mm	120	СоВ2;; Со	B6			
QKR3 x30ZN	Screw- Schraube- Vis- Vite- Tornillo- 3x30mm	14	RE1-1				
	⊖ ⊕ Object name "FRAB28-4529" Page 2/3						

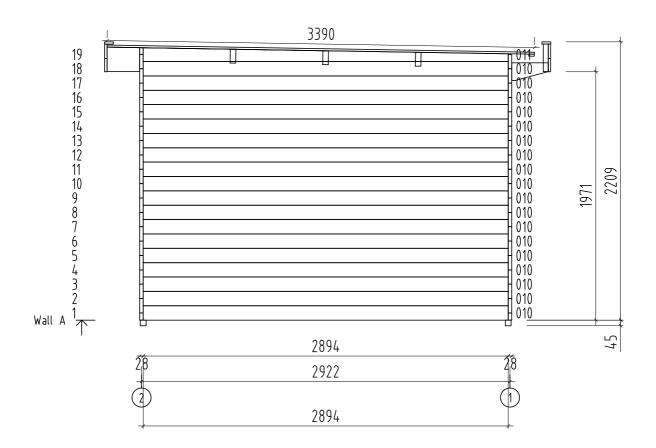
Pos	SPECIFICATION-STÜCKLISTE-NOMENCLATURE-ELEMENTI-ESPECIFICATIÓN "FRAB28-4529"	Pcs	
QKR4 5x50ZN	Screw- Schraube- Vis- Vite- Tornillo- 4.5x50mm	230	TP1 (68) Raix; CoB1; CoB7;
QKR4 5x60ZN	Screw- Schraube- Vis- Vite- Tornillo- 4.5x60mm	460	Wall+Pst1 Wall+Pst2
QKR4 5x70ZN	Screw-Schraube-Vis-Vite-Tornillo-4.5x70mm	30	SiS5-1; SiS5-2 SP3+SP1
QKR5 x90ZN	Screw- Schraube- Vis- Vite- Tornillo- 5x90mm	34	TU28-13R (4) Wall+SP1(18); Wall+SP2
QKR6x 120ZN	Screw- Schraube- Vis- Vite- Tornillo- 6x120mm	15	ARx (6) PR1 (9)
	Door – Tür – Porte – Porta-Puerta 1500x1873	1	
TU28 -13R			
	Door – Tür – Porte – Porta-Puerta 835x1873	1	
U28-24L	735x1803mm		
	Page 3/3		

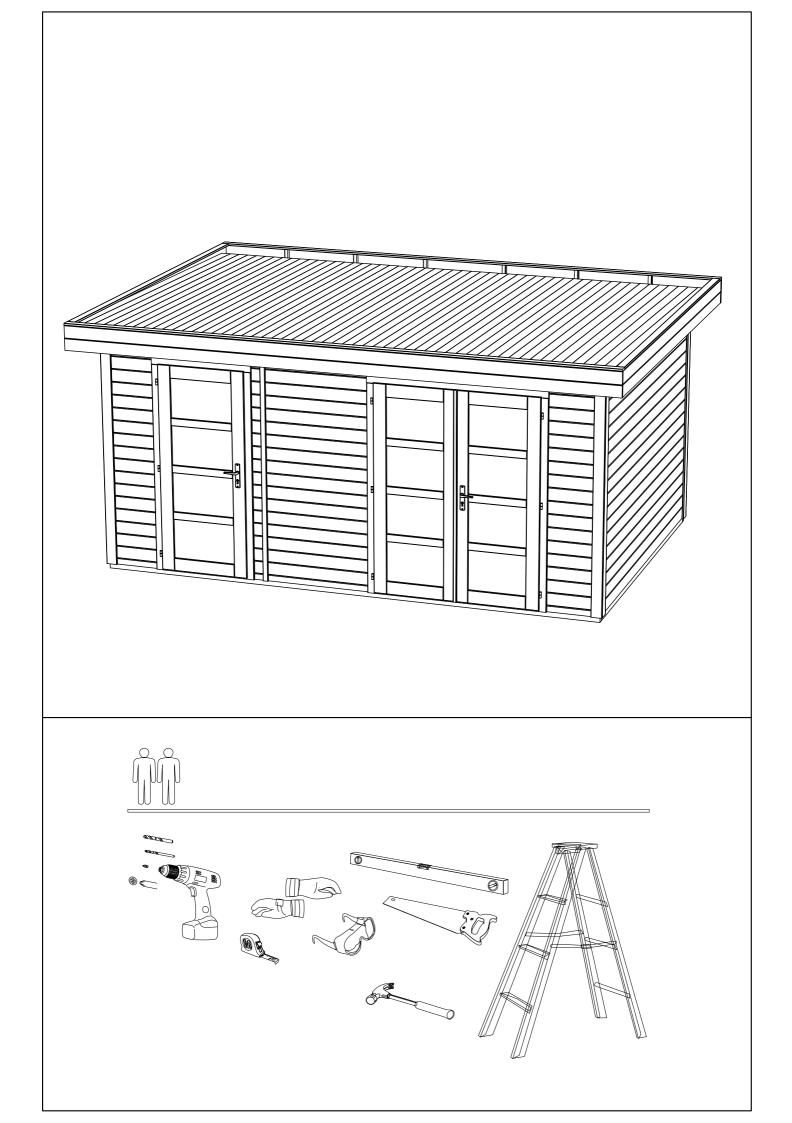


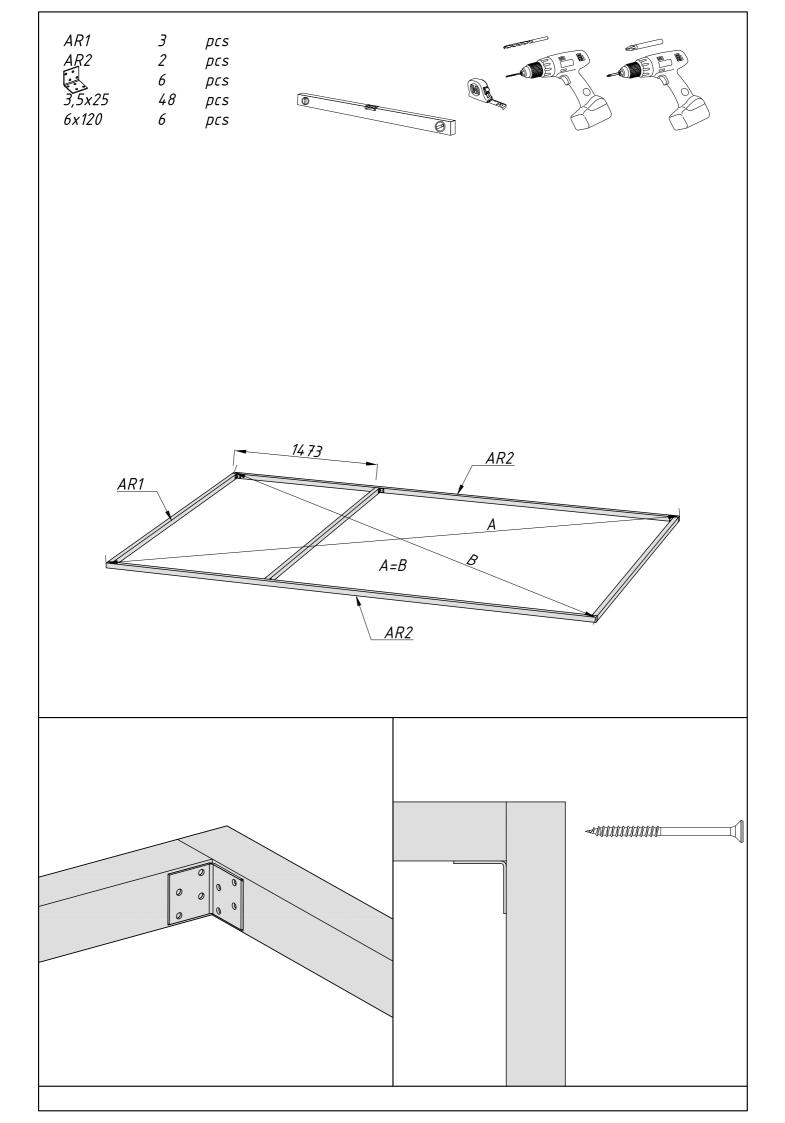


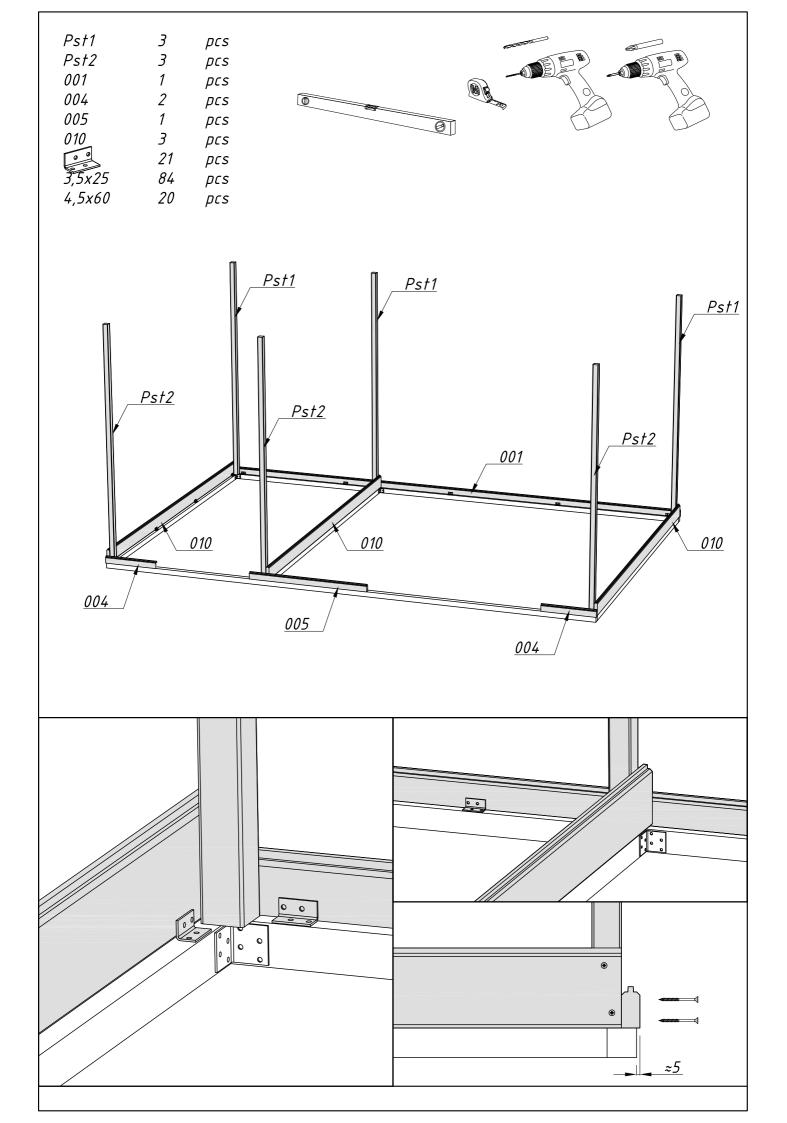


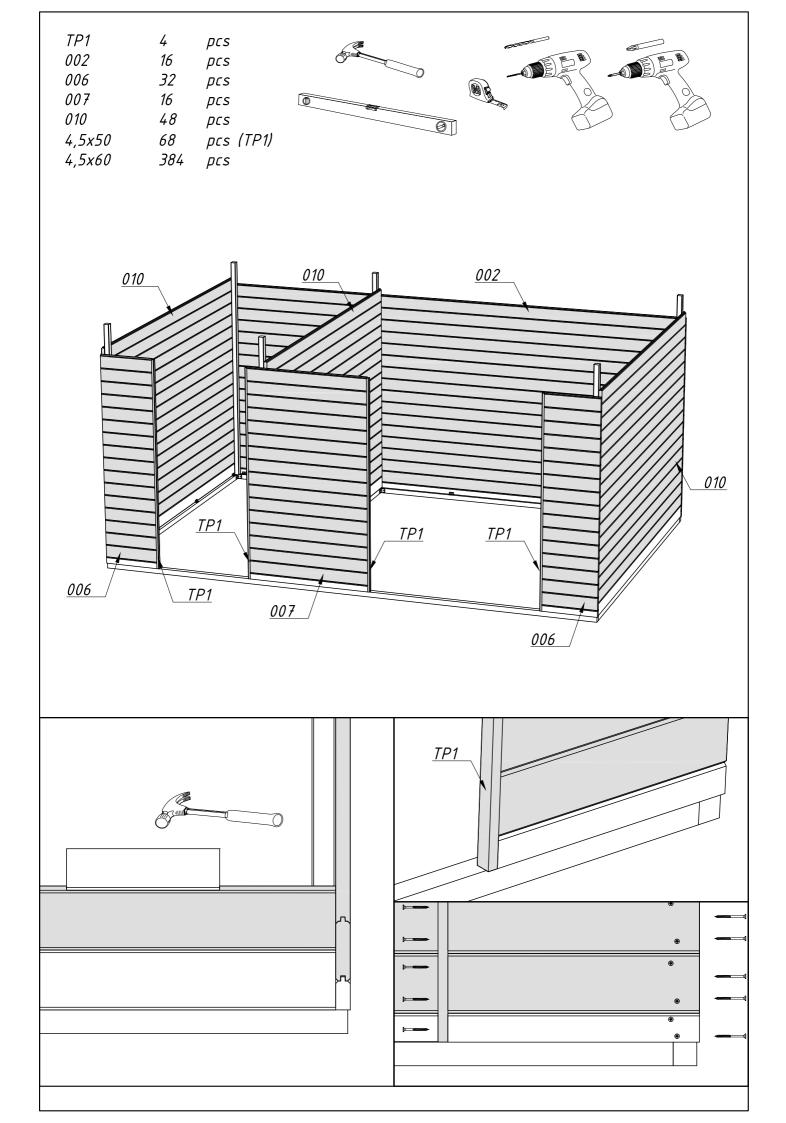


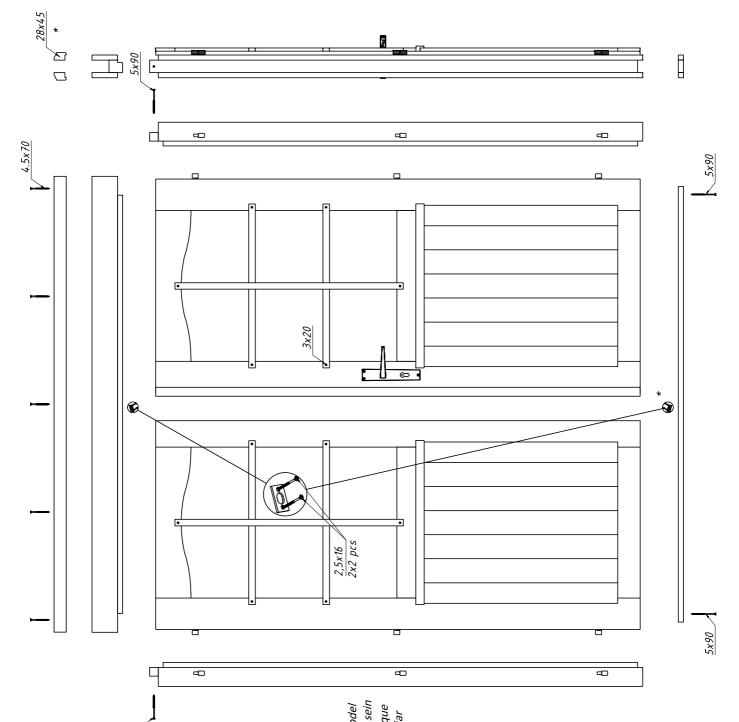


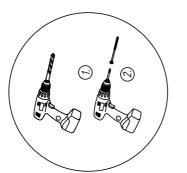












5x90

